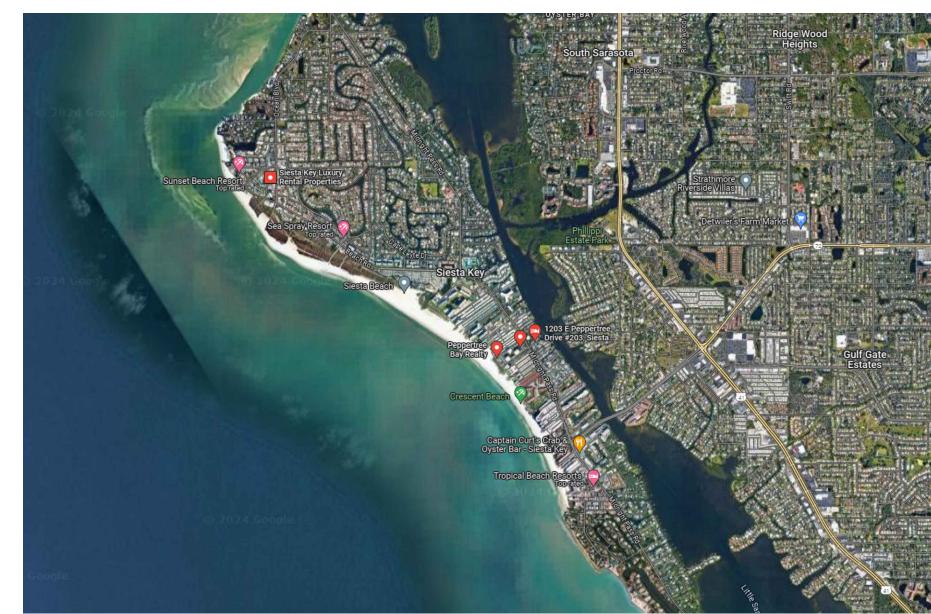
STAIRS TEMPORARY SHORING

MIDNIGHT PASS ROAD, SARASOTA, FLORIDA 34242



MODIFIED

MOUNTED

NOT IN CONTRACT

OUTSIDE DIAMETER,

OWNER PROVIDED,

OWNER PROVIDED,

OWNER INSTALLED

PRESSURE TREATED

REFER, REFERENCE

ROUGH OPENING

SPRAY APPLIED

STAINLESS STEEL

SOUND ATTENUATION

SEALANT & BACKER ROD

SCHEDULE, SCHEDULED

FIRE-RESISTIVE MATERIAL

TONGUE AND GROOVE

HROUGH

TOP OF CONCRETE

UNLESS INDICATED

TOP OF STEEL

FLASHING

UNDRLAY UNDERLAYMENT

OTHERWISE

UNFINISHED

VERTICAL

VENEER

WITHOUT

WOOD

WNDW WINDOW

WALL BOARD

WORKPOINT,

WATERSTOP

WALL-TO-WALL

WATERPROOFING

WELDED WIRE FABRIC

WELDED WIRE MESH

WITH

THROUGH WALL

UNDERWRITERS

LABORATORIES

VAPOR BARRIER

VERIFY IN FIELD

TO MATCH EXISTING

PERFORATED

PLATE

PLASTER

PLUMBING

PLYWOOD

PAINTED

QUARTER

RISER

RADIUS

ROOF DRAIN

REINFORCED

REQUIRED

RESILIENT

REVISION

ROOFING

BLANKET

SHEET

STEEL

STRUCT STRUCTURAL

SEALANT

SYSTEM

CONTRACTOR INSTALLED

OPPOSITE HAND

NON-STRUCTURAL METAL

METAL

NORTH

NUMBER

FRAMING

NOT TO SCALE

ON CENTER

MTD

MTL

OD

OPCI

OPOI

PERF

PLAS

PLBG

PTD

QTR

RAD

REINF

REQD

RESIL

REV

RFG

SAB

SBR

SFRM

SLNT

STL

T&G

THRU

TME

TOC

TOST

UIO

UNF

VERT

VΒ

VIF

VNR

W/O

WB

WD

WP

WS

WTW

WWF

W/

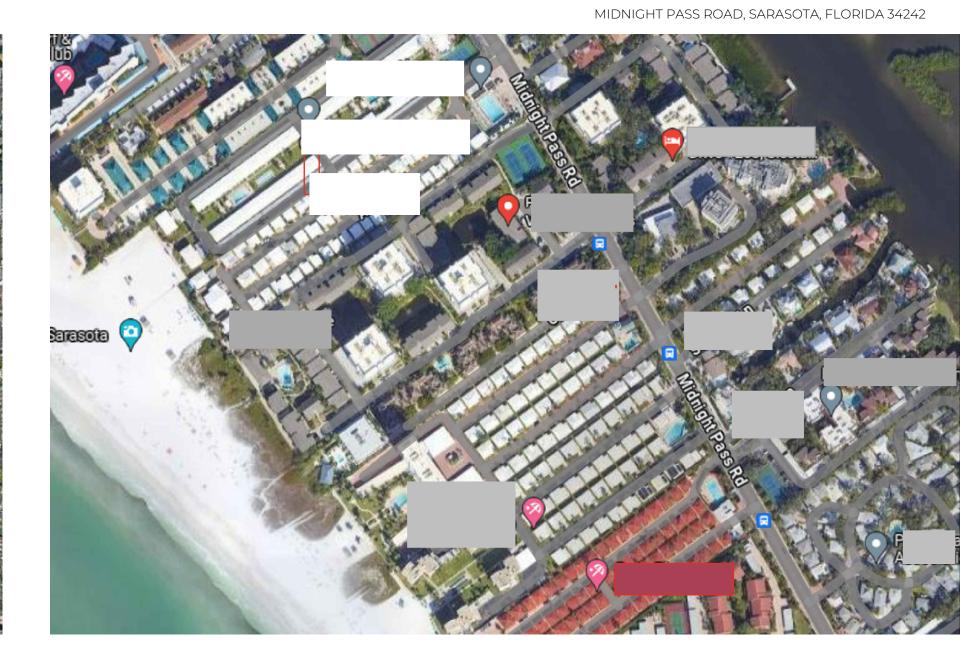
SCHED

RO

RD

PLYWD

PL



PROJECT SITE MAP



AIR BARRIER

AREA DRAIN

JURISDICTION

ALUMINUM

ANODIZED

ARCHITECT,

ASSEMBLY

BOARD

BUILDING

BLOCKING

BRACKET

BOTTOM

BETWEEN

CENTER

FRAMING

COUNTER

COLUMN

CONCRETE

COPPER

DRAIN

DETAIL

EQUAL

DIAMETER

DIMENSION

DOWNSPOUT

EQUIPMENT

EXPANSION

EXISTING

EXTERIOR

FLASHING

FRAMING

TREATED

FASTENER

FOOT, FEET

HEADER

HEIGHT

JOIST

GALVANIZED

HORIZONTAL

MECHANICAL

MECHANICAL,

ELECTRICAL, AND

MANUFACTURER,

MANUFACTURED

INTUMESCENT FIRE

RESISTIVE COATING

MISCELLANEOUS

MEMBRANE

PLUMBING

MASTIC AND

MINIMUM MIRROR

MINERAL

FLOOR DRAIN

FIREBLOCKING

FOUNDATION

FIREPROOFED,

FIREPROOFING

FRAME, FRAMED,

FIRE RETARDANT

FIRE RESISTIVE JOINT

EXTERIOR INSULATION

AND FINISH SYSTEM

EXISTING TO REMAIN

EXPANSION JOINT

CONDITION

CENTER LINE

BFAM

ARCHITECTURAL

APPROX APPROXIMATE

BD

BIT

BLDG

BLKG

ВМ

BRKT

BTM

BTW

CEM

CEN

CFL CFMF

CMU

CNTR

COL

CONC

COND

CPR

DIA

DIM

DRN

DS

DTL

EIFS

EQUIP

ETR

EXP

EXST

EXT

FD

FBLKG

FLSHG

FNDN

FRM

FRT

FSTN

GALV

HDR

HOR

MECH

MEMB

MIN

MISC

MNRL

ADHESIVE

ABBREVIATIONS

AUTHORITY HAVING

ANCHOR, ANCHORED

BITUMEN, BITUMINOUS

CEMENT, CEMENTITIOUS

COUNTERFLASHING

COLD FORMED METAL

CONCRETE MASONRY

DEAD LOADS: 15psf

- DIRECTIONALITY FACTOR (K/d): 0.85
- EXPOSURE CLASSIFICATION: D
- MEAN ROOF HEIGHT: <30 FT

DESIGN LOADS

STAIR LIVE LOADS: 100psf RAIN LOAD: 5psf

WIND DESIGN DATA:

- ULTIMATE DESIGN WIND SPEED: 160 MPH NOMINAL DESIGN WIND SPEED: 124 MPH
- RISK CATEGORY: II

GENERAL NOTES

SECURE AND PAY FOR ALL PERMITS AND GOVERNMENTAL FEES, LICENSES AND INSPECTIONS NECESSARY FOR THE PROPER EXECUTION AND COMPLETION OF THE WORK.

VERIFY ALL DIMENSIONS, EXISTING CONDITIONS, AND QUANTITIES PRIOR TO BEGINNING

NOTIFY THE ENGINEER IMMEDIATELY UPON DISCOVERY OF ANY UNFORESEEN CONDITIONS.

DO NOT SCALE DRAWINGS.

OBTAIN OWNER APPROVAL FOR ALL COLORS AND FINISHES.

CODES AND STANDARDS

ALL WORK MUST BE PERFORMED IN ACCORDANCE WITH:


- 2023 FBC BUILDING, 8TH ED.
- 2023 FBC EXISTING BUILDING, 8TH ED.
- ASCE/SEI 7-22 NRCA WATERPROOFING MANUAL
- SMACNA ARCHITECTURAL SHEET METAL MANUAL MANUFACTURER'S INSTALLATION INSTRUCTIONS
- APPLICABLE FLORIDA PRODUCT APPROVALS INDUSTRY STANDARDS, GUIDES AND BEST PRACTICES

FEDERAL, STATE AND LOCAL LAWS, RULES AND REGULATIONS

DRAWING INDEX

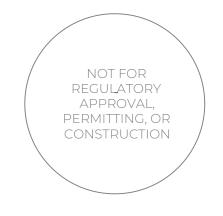
COVER SHEET REPAIR SCHED

SWITCHBACK STAIRS DETAILS S-5.01 S-5.02 STRAIGHT STAIRS DETAILS DETAILS



520 12th st. W Suite 202 Bradenton, Florida ph: 941-212-0398 admin@dyneng.online

dyneng.online **CONTACT: MATTHEW MULLINS**



OWNER NAME

STREET ADDRESS, CITY, STATE, ZIP

 $\Sigma \overline{\alpha}$

SS

PLEASE RECYCLE

REVISION

DATE

DYNE:

ISSUED FOR

REVIEW

PROJECT NUMBERS

COVER

SHEET

DATE

1/1/24

4-24-00XX

AMENDED CONSTRUCTION DOCUMENTS

WORK SHALL BE INSTALLED IN ACCORDANCE WITH THE APPROVED CONSTRUCTION DOCUMENTS, AND ANY CHANGES MADE DURING CONSTRUCTION THAT ARE NOT IN COMPLIANCE WITH THE APPROVED CONSTRUCTION DOCUMENTS SHALL BE RESUBMITTED FOR APPROVAL AS AN AMENDED SET OF CONSTRUCTION DOCUMENTS.

BUILDING DATA

OCCUPANCY: CONSTRUCTION TYPE:

MEANS OF EGRESS

NO CHANGE IN MEANS OF EGRESS

DEFERRED SUBMITTALS

DEFERRAL OF ANY SUBMITTAL ITEMS SHALL HAVE THE PRIOR APPROVAL OF THE BUILDING OFFICIAL. THE REGISTERED DESIGN PROFESSIONAL IN RESPONSIBLE CHARGE SHALL LIST THE DEFERRED SUBMITTALS ON THE CONSTRUCTION DOCUMENTS FOR REVIEW BY THE BUILDING

DOCUMENTS FOR DEFERRED SUBMITTAL ITEMS SHALL BE SUBMITTED TO THE REGISTERED DESIGN PROFESSIONAL IN RESPONSIBLE CHARGE WHO SHALL REVIEW THEM AND FORWARD THEM TO THE BUILDING OFFICIAL WITH A NOTATION INDICATING THAT THE DEFERRED SUBMITTAL DOCUMENTS HAVE BEEN REVIEWED AND FOUND TO BE IN GENERAL CONFORMANCE TO THE DESIGN OF THE BUILDING. THE DEFERRED SUBMITTAL ITEMS SHALL NOT BE INSTALLED UNTIL THE DEFERRED SUBMITTAL DOCUMENTS HAVE BEEN APPROVED BY THE BUILDING OFFICIAL.

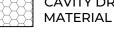
LIST OF DEFERRED SUBMTTALS: NONE

MATERIALS



Δ ·	CONCRETE	WAL BOA

		PLAST
PLYWOOD	KXXX	CAN //T



ROOM NAME ROOM NAME & NUMBER 001 **REVISION REFERENCE - SEE** REVISION SCHEDULE IN TITLEBLOCK OF THE SHEET 1\ 10/10/10 WHERE REFERENCE IS INDICATED



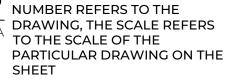




BUILDING SECTION REFERENCE

WALL SECTION REFERENCE DETAIL REFERENCE



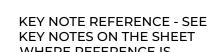


PHOTOGRAPH REFERENCE -

INDICATES APPROXIMATE LOCATION AND DIRECTION OF REFERENCED PHOTOGRAPH

PLAN NORTH





EXISTING COLUMN GRID TAG




MAP DRAWING TITLE - THE DRAWING NUMBER REFERS TO THE ENGINEER'S STATEMENT INTERIOR ELEVATION REFERENCE TO THE BEST OF THE ENGINEER'S KNOWLEDGE, JUDGMENT AND BELIEF, THESE DRAWINGS WERE PREPARED TO COMPLY WITH THE REQUIREMENTS OF THE FOLLOWING STANDARDS AND CODES: 2023 FBC - BUILDING, 8TH ED. 2023 FBC - EXISTING BUILDING, 8TH ED. THESE DRAWINGS ARE NOT VALID: IF A NEW VERSION OF THE CODE IS ADOPTED BY THE AHJ / 100 PRIOR TO PERMITTING; AFTER ONE YEAR; UNLESS SIGNED BY A LICENSED PROFESSIONAL THESE DRAWINGS SHALL BE VIEWED ON ARCH D (24 X 36) SHEETS. OTHER SHEETS ARE NOT WHERE REFERENCE IS © DYNAMIC ENGINEERING DESIGN & INSPECTION INDICATED

				CVVITCHBACK	
BUILDING	UNITS	2nd FLOOR LANDING	STRAIGH STAIR	SWITCHBACK STAIR	DETAILS
12		REMOVE SOFFIT	REMOVE AND		
	6061 & 6065	REPLACE LANDING BEAM	REINSTALL TO REPLACE BEAM	NA	S5.01-S5.03
13	1217 & 1221	REMOVE SOFFIT, REMOVE WALL CLADDING	SHORE & REPLACE	SHORE & REPLACE	S5.01-S5.03
	1225 & 1229	REMOVE WALL CLADDING	REPLACE DAMAGED TREADS, MONITOR SEMI-ANNUALLY	SHORE & REPLACE	S5.01-S5.0
	6021 & 6025	MONITOR SEMI-ANNUALLY	MONITOR SEMI-ANNUALLY	NA	S5.01-S5.0
22	6029 & 6033	REPLACE LANDING BEAM	REMOVE AND REINSTALL TO REPLACE BEAM	NA	S5.01-S5.0
23	6028/6032	REMOVE SOFFIT, REMOVE WALL CLADDING	MONITOR SEMI-ANNUALLY	SHORE & REPLACE	S5.01-S5.0
	6036/ 6040	REMOVE WALL CLADDING	MONITOR SEMI-ANNUALLY	SHORE & REPLACE	S5.01-S5.0
24	6037/ 6041	REMOVE SOFFIT	SHORE & REPLACE	SHORE & REPLACE	S5.01-S5.0
24	6045/6049	REMOVE SOFFIT	SHORE & REPLACE	SHORE & REPLACE	S5.01-S5.0
32	1106/1110	REMOVE SOFFIT	SHORE & REPLACE	SHORE & REPLACE	S5.01-S5.0
34 -	1130 & 1134	REMOVE SOFFIT	SHORE & REPLACE	NA	S5.01-S5.0
34	1138/1142	REMOVE SOFFIT	SHORE & REPLACE	NA	S5.01-S5.0
75	1157/ 1161	REMOVE SOFFIT	SHORE & REPLACE	NA	S5.01-S5.0
35	1165/ 1169	REMOVE SOFFIT	SHORE & REPLACE	NA	S5.01-S5.0
36	1141/1145	REMOVE SOFFIT	SHORE & REPLACE	NA	S5.01-S5.0
30	1149/1153	REMOVE SOFFIT	SHORE & SOFFIT	NA	S5.01-S5.0
37	1156/ 1160	REMOVE SOFFIT	MONITOR SEMI-ANNUALLY	NA	S5.01-S5.C
38	1164/ 1168	REMOVE SOFFIT	SHORE & REPLACE	NA	S5.01-S5.0
43	6010/6014	REMOVE SOFFIT	MONITOR SEMI-ANUALLY	SHORE & REPLACE	S5.01-S5.C
75	6018/6022	REMOVE SOFFIT	MONITOR SEMI-ANUALLY	SHORE & REPLACE	S5.01-S5.0
44	1077/1081	REMOVE SOFFIT	SHORE & REPLACE	SHORE & REPLACE	S5.01-S5.0
7-7	1085/1089	REMOVE SOFFIT	MONITOR SEMI-ANNUALLY	SHORE & REPLACE	S5.01-S5.0
45	6044/ 6048	REMOVE SOFFIT	MONITOR SEMI-ANNUALLY	SHORE & REPLACE	S5.01-S5.0
45	6052/ 6058	REMOVE SOFFIT, REMOVE WALL CLADDING	MONITOR SEMI-ANNUALLY	SHORE & REPLACE	S5.01-S5.0
47	1041/1045	REMOVE SOFFIT	MONITOR SEMI-ANNUALLY	NA	S5.01-S5.0
EO	1013/1017	REMOVE SOFFIT	SHORE & REPLACE	NA	S5.01-S5.0
52	1021/1025	REMOVE SOFFIT ALREADY	SHORE & REPLACE	NA	S5.01-S5.0
53	1030/1034	SCHEDULED FOR REPLACEMENT	SHORED	NA	S5.01-S5.0
	1038/1042	REMOVE SOFFIT	MONITOR SEMI-ANNUALLY	NA	S5.01-S5.0
	1048/1052	MONITOR SEMI-ANNUALLY	MONITOR SEMI-ANNUALLY	NA	S5.01-S5.0




CAMPUS MAP - GULF SIDE

SCALE: N/A



2 CAMPUS MAP - BAY SIDE

SCALE: N/A



PLEASE RECYCLE

PLEASE RECYCLE

PLEASE RECYCLE

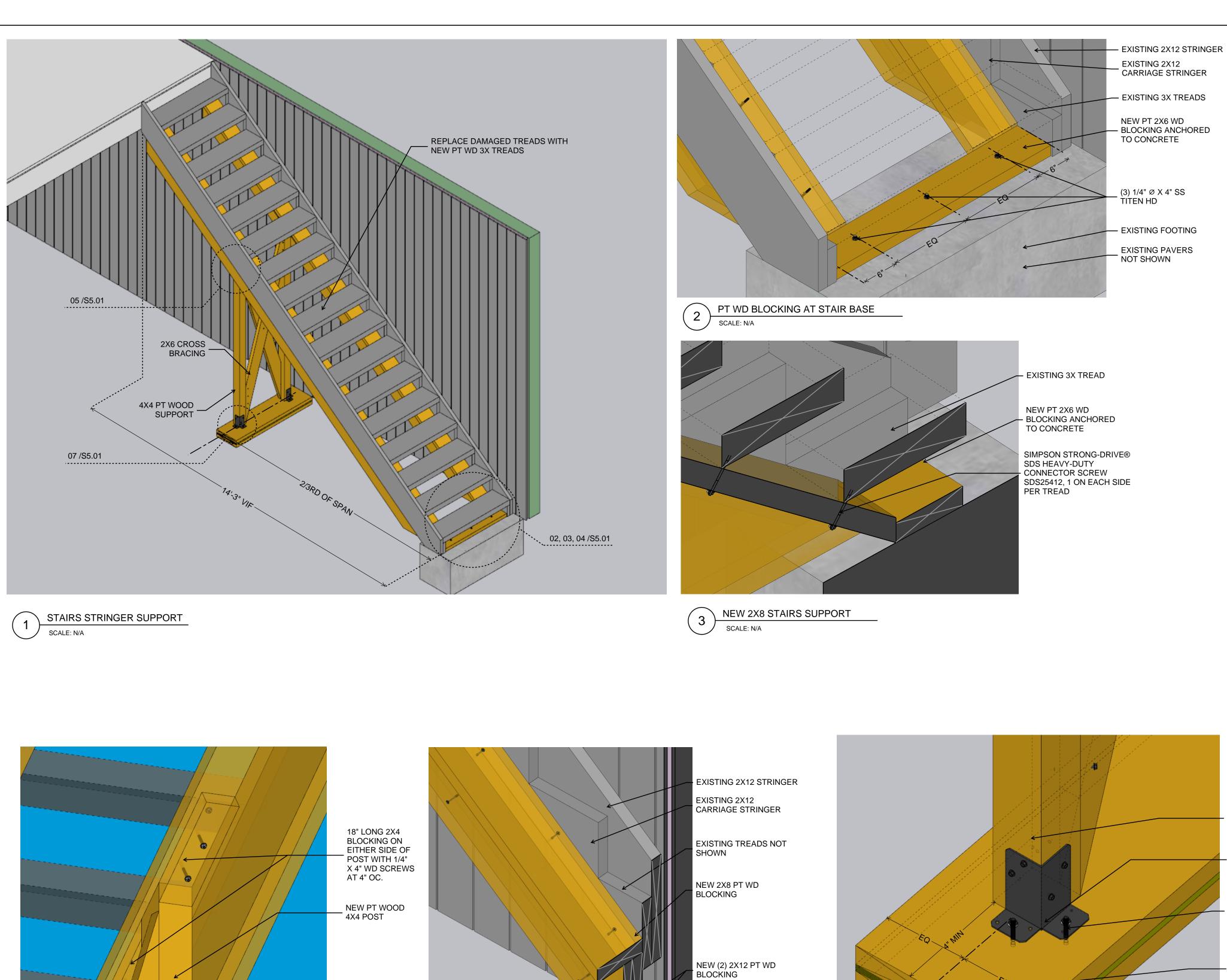
DATE

PROJECT NUMBERS

DYNE: 4-24-00XX

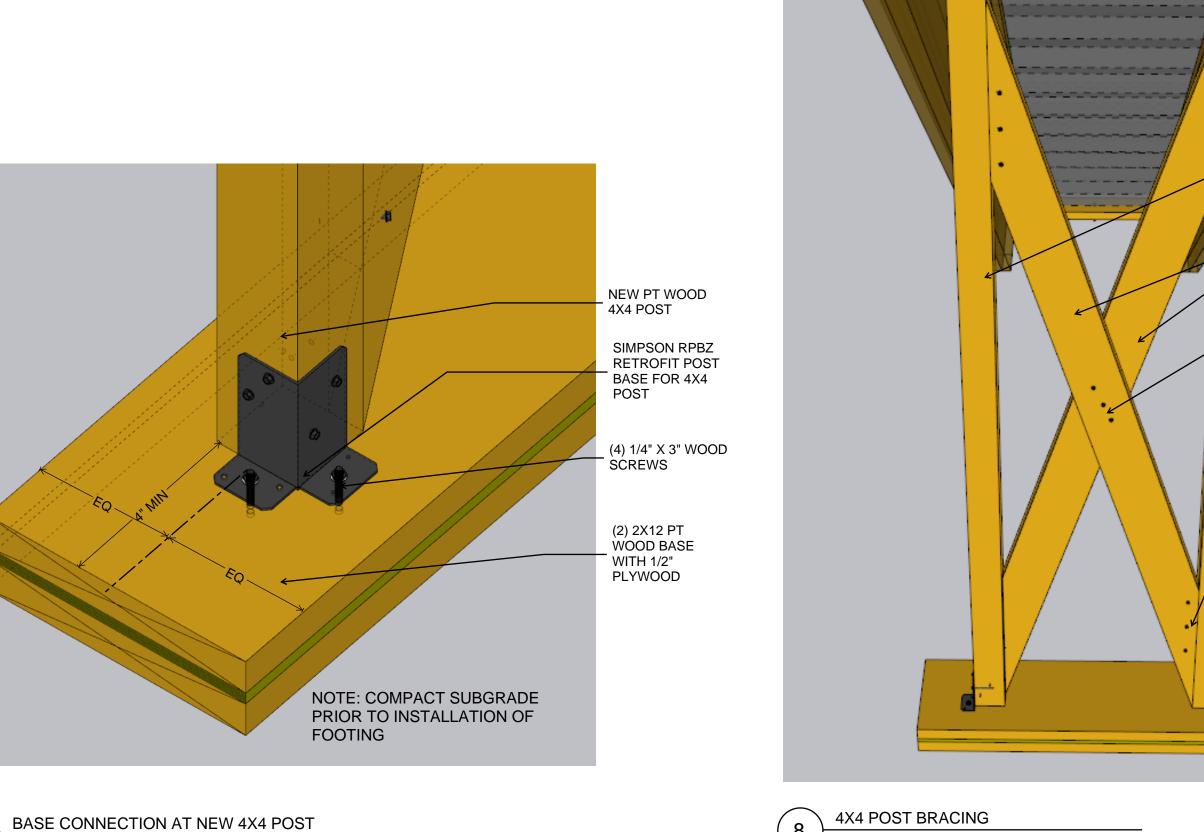
STAIR REPAIR SCHEDULE

G0.02

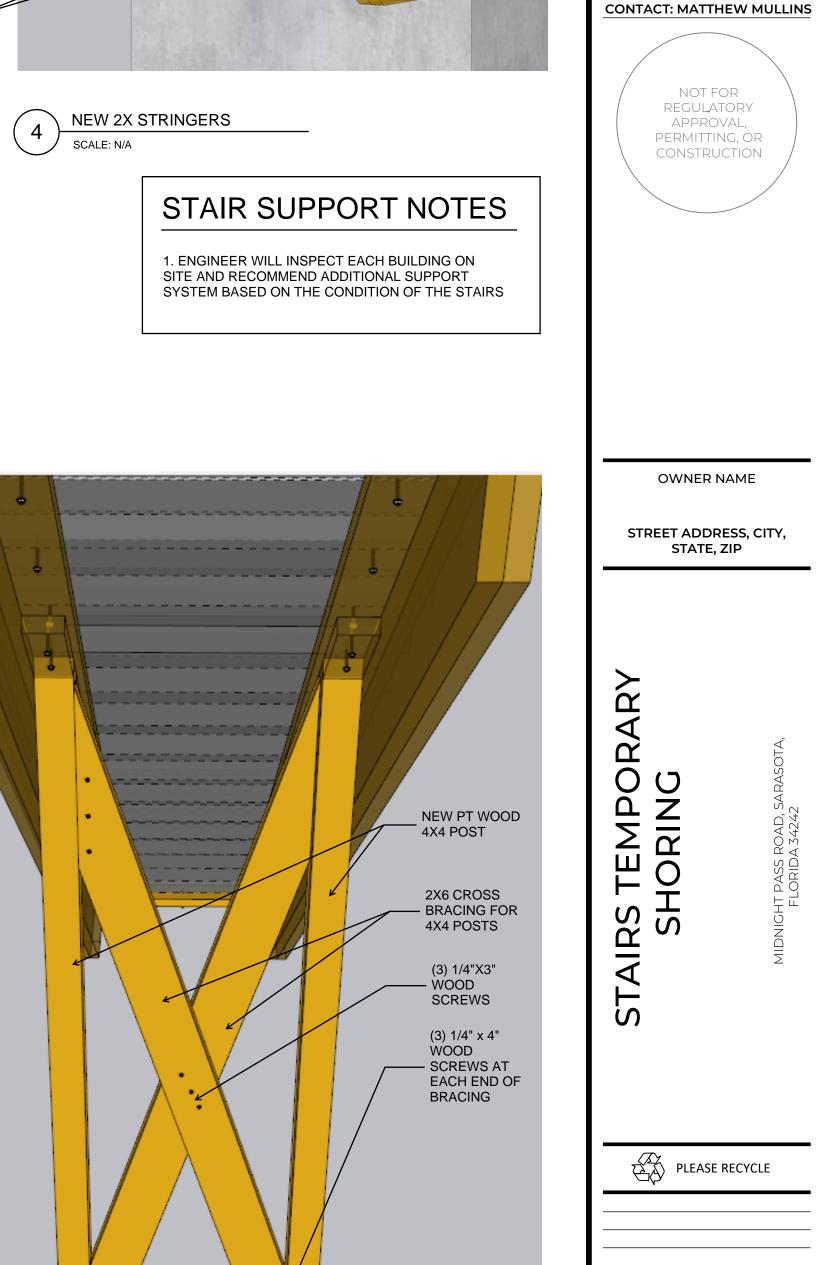


NEW 2X8 BLKG CONNECTION

SCALE: N/A



SCALE: N/A



— EXISTING 2X12 STRINGER

EXISTING 2X12
CARRIAGE STRINGER

SIMPSON STRONG-DRIVE® SDS

SIMPSON STRONG-DRIVE® SDS

SDS25412, 1 ON EACH SIDE PER

NEW (2) 2X12 PT WD BLOCKING -

HEAVY-DUTY CONNECTOR SCREW

NEW 2X8 PT WD BLOCKING -

1/4" X 3" WOOD SCREW AT 12" OC STAGGERED

HEAVY-DUTY CONNECTOR SCREW – SDS25412, 1 ON EACH SIDE PER TREAD

REVISION DATE

ISSUED FOR REVIEW

DATE

1/1/24

PROJECT NUMBERS

520 12th st. W Suite 202 Bradenton, Florida

admin@dyneng.online

ph: 941-212-0398

dyneng.online

34205

DYNE: 4-24-00XX

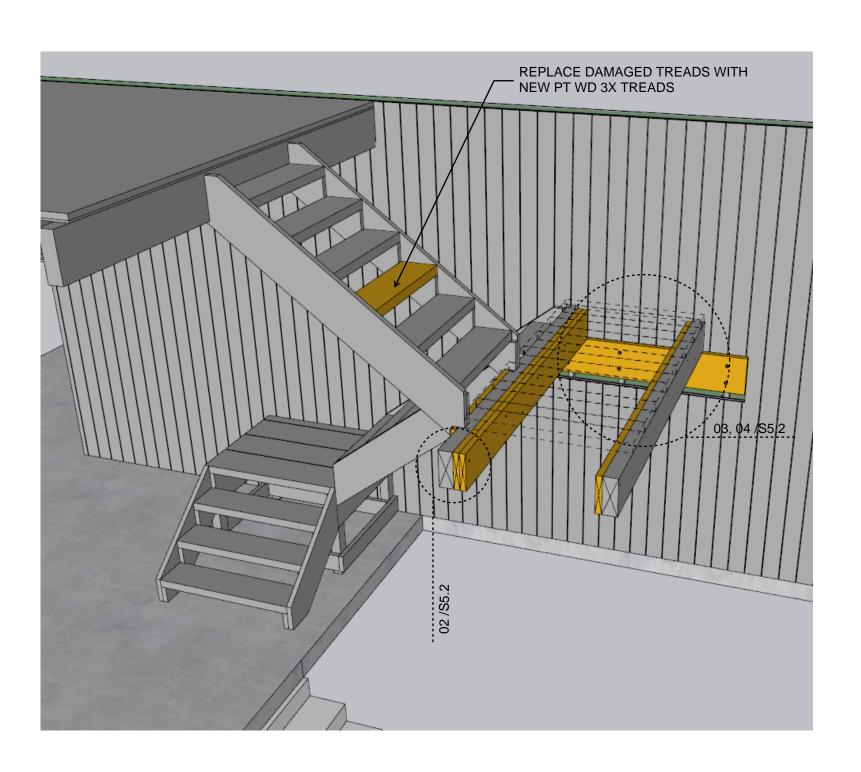
STRAIGHT STAIRS

DETAILS

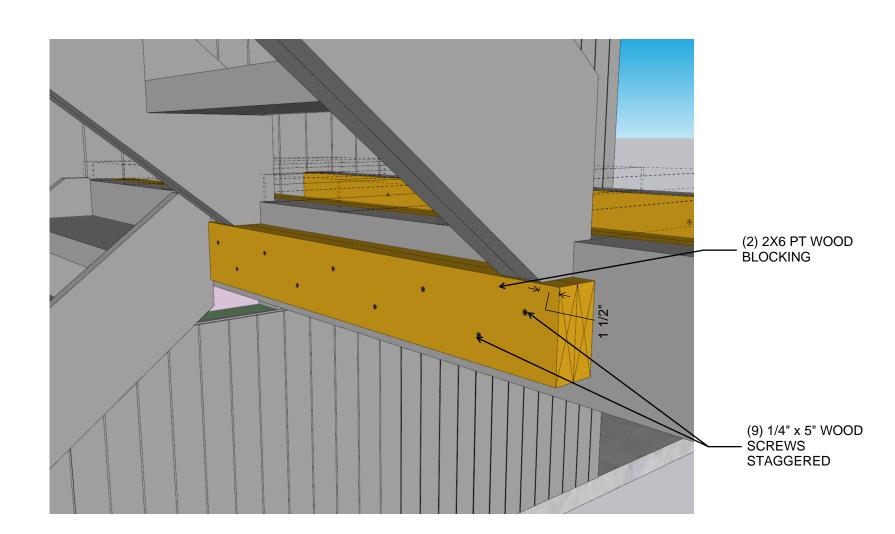
S5.01

NEW 4X4 POST SUPPORT

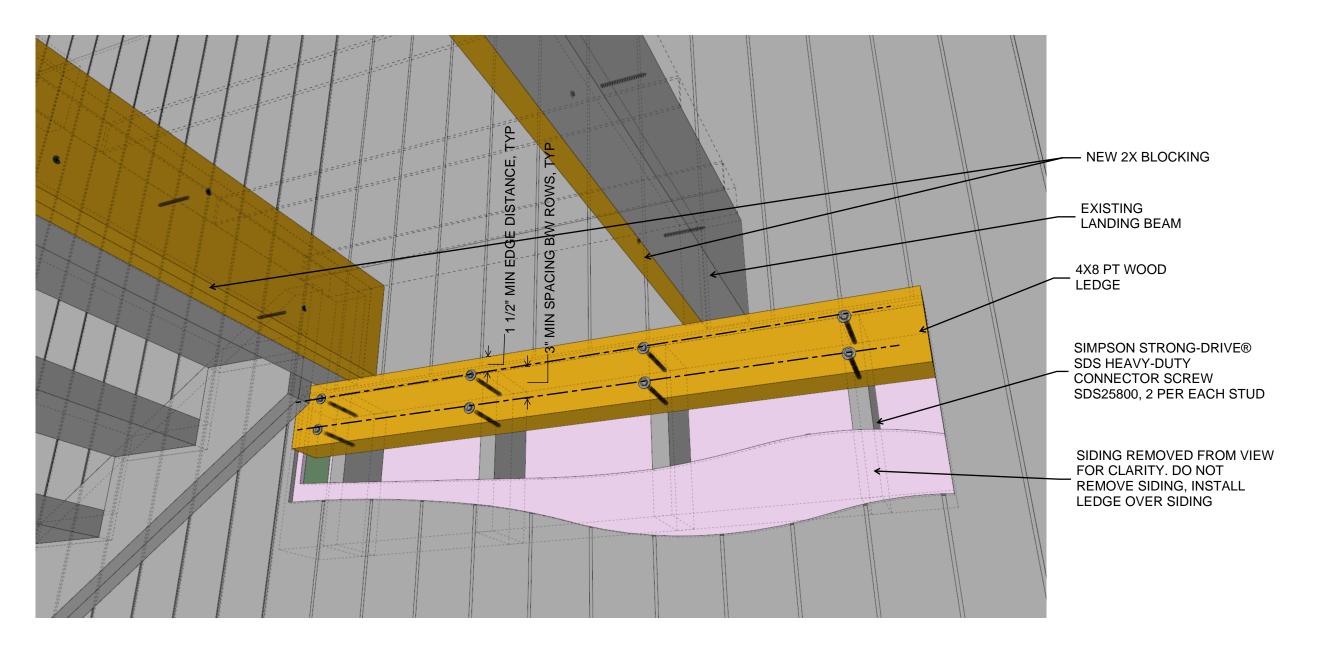
SCALE: N/A



1 SWITCHBACK STAIRS
SCALE: N/A

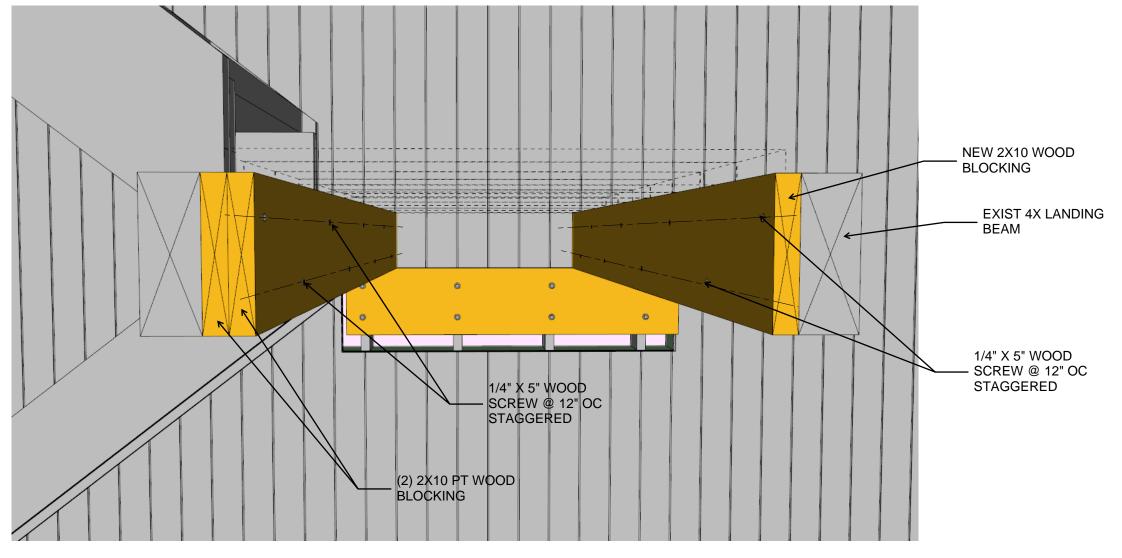


STRINGER SUPPORT
SCALE: N/A



3 LANDING BEAM LEDGE

SCALE: N/A




4 LANDING BEAMS SUPPORT

SCALE: N/A



1. ENGINEER WILL INSPECT EACH BUILDING ON SITE AND RECOMMEND ADDITIONAL SUPPORT SYSTEM BASED ON THE CONDITION OF THE STAIRS



520 12th st. W Suite 202 Bradenton, Florida 34205 ph: 941-212-0398 admin@dyneng.online dyneng.online

CONTACT: MATTHEW MULLINS

NOT FOR REGULATORY APPROVAL, PERMITTING, OR CONSTRUCTION

OWNER NAME

STREET ADDRESS, CITY, STATE, ZIP

STAIRS TEMPORARY SHORING

PLEASE RECYCLE

REVISION

DATE

ISSUED FOR REVIEW

1/1/24

PROJECT NUMBERS

SWITCHBACK STAIRS

DETAILS

S5.02

DYNAMIC ENGINEERING 2023